


## series

**592-1** 

# 2-Stage Servovalve Rated flows up to 20 l/m



## **Features**

Very high response
Maximum operating pressure 315 bar
ISO 10372-04-04-0-92 mounting pattern
External pilot supply (5 port)
Suitable for 3-way or 4-way applications
Low hysteresis & zero point drift
High spool drive forces
Spool in bushing design
Dry torque motor with mechanical feedback
Long life Sapphire Technology



Star Hydraulics Limited Severn Drive Tewkesbury Business Park Tewkesbury Gloucestershire GL20 8SF England (UK)

www.star-hydraulics.co.uk

ST-592-1-2016.1-En

#### Sapphire ball in slot design

- Incorporated into Star designs since 1988
- Many billions of cycles per service life
- Increased spool life due to spool rotation
- Ultra low coefficient of friction sapphire to steel
- Feedback mechanism unhindered by spool rotation
- Extended warranties available



## Safety

- Flame proof
- Intrinsic safety
- Class, Div & Zone coverage
- Mechanical failsafe
- Double & triple coil redundancy

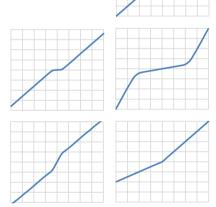




- Independant audit process is our commitment on quality
- Focus on customer needs and expectations
- Delivery schedules on time
- Continual improvements on products and services
- Maintaining design and manufacturing integrity

## Custom spool lap & bushing port geometries

- Zero overlap
- Overlap (closed center) underlap (open center)
- Dual gain
- Asymmetric gain



#### Sapphire flow

- Ensuring first stage stability
- Precisely matched flow properties
- Long life in extreme environments





- Compact servo designs
- Special interfaces
- Modular components



## Sealing materials

- Fluorocarbon (Viton)
- Ethylene-Propylene
- Fluorosilicone



- MIL-C-5015
- MIL-DTL-38999
- Conduit style male/female
- Hermetic

## Hydraulic

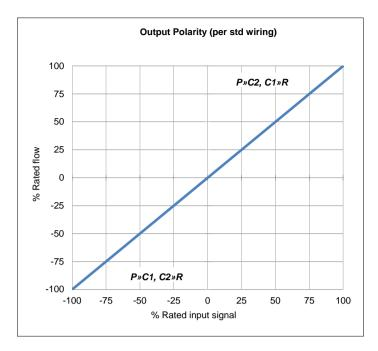
Nominal flow ratings [±10%]	at 70 bar ∆p	4, 10, 20 l/m				
Operating pressure (max)	Ports	P, C1, C2, X	R			
Seal material	NBR, FPM	315 bar	315 bar			
	EPDM	280 bar	210 bar			
Fluid viscosity range (recommended)		10 to 100 mm <sup>2</sup> /s (cSt)				
Fluid type		Mineral oil to ISO 11158, DIN 51524 or equivalent				
		MIL-H-5606				
		Skydrol				
		Kerosene				
		Water glycols				
		others on request				
Filter rating (recommended)	Pressure line	Beta 10 = 200 (10 μm abs), non by-pass & indicator				
	Off-line	Beta 2 = 1000 (2 μm al	bs)			
Fluid cleanliness	ISO 4406: 1999					
	minimum	16/ 14/ 11				
	recommended	15/ 13/ 10				

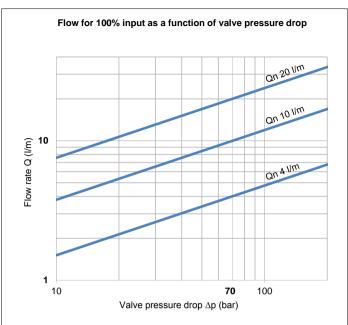
## Operational parameters

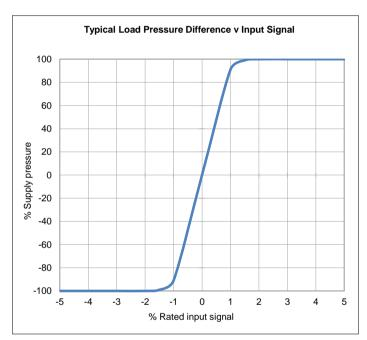
Hysteresis		≤ 3.0% without dither
Threshold		≤ 0.5% without dither
Null shift	ΔT 40°C	≤ 2.0%
Internal leakage	140 bar supply (0.5% overlap)	≤ 1.8 l/min
Load pressure difference	1% input	≥ 30% of supply pressure can be as high as 100%
Response time	0-100% rated spool stroke	3-4 ms
Mounting pattern		ISO 10372-04-04-0-92 with X port
Mounting position		Any, fixed or movable
Weight	std unit	1.1 kg
Design protection	EN 60529	IP 65
Shipping protection		Sealed base plate
Vibration		30 g all axis, 5 Hz to 2,000 Hz
Shock		30 g all axis
Seal material options		NBR, FPM, EPDM
Temperature range		-30 to 135 °C

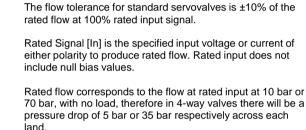
## Electrical

Rated input ± (mA)	single (differential)	8	15	30	40	100	200		
Other coil rates available	series		7.5	15	20	50	100		
	parallel	8	15	30	40	100	200		
Coil resistance (Ω)	per coil	1000	200	300	80	28	22		
Power (W)	single	0.064	0.045	0.27	0.128	0.280	0.88		
	series	0.032	0.023	0.135	0.064	0.140	0.440		
	parallel	0.032	0.023	0.135	0.064	0.140	0.440		
Connector pin out identification		B C D							
Polarity P»C2, C1»R	single	A +, B - or C +, D -							
	series	A +, D -,	A+, D-, B & C linked						
	parallel	A & C lin	A & C linked +, B & D linked -						
Valve connector type	MIL-C-5015	MS3102	MS3102E-14S-2P mates with MS3106F-14S-2S						
		Consult	Consult factory for more options						
Standard connector orientation		P port	P port						
	also available over	C1, C2 c	C1, C2 or R port; please advise when ordering						



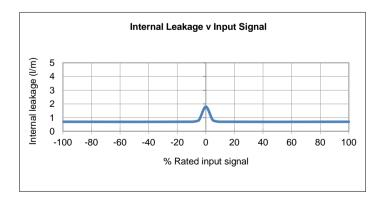


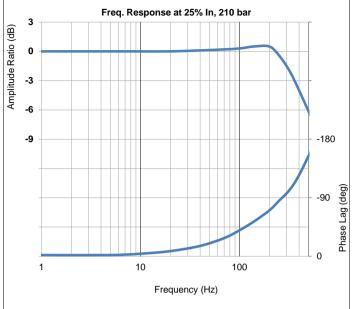


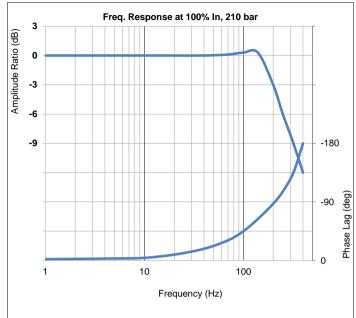


Load pressure difference versus input signal indicates typical differential pressure gain between ports C1 (A) and C2 (B) for standard lap spools. Negative and positive overlap change this characteristic significantly.

Internal leakage comprises of tare first stage and laminar leakage between spool and sleeve. With critical lap conditions in 4-way designs the leakage peaks through the null region.



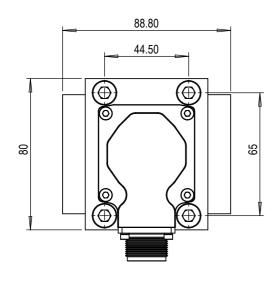


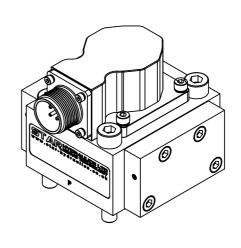


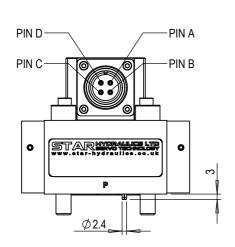
•

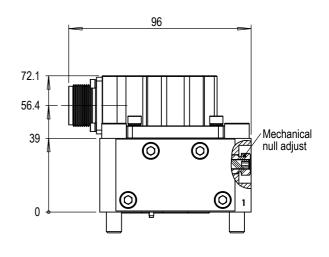


Mounting screws	Skt head cap screws M8 x 50 - 10.9 ISO 4762
Null adjust (Mechanical)	- 2.5 hex skt & 10 A/F lock nut - slacken lock nut (ccw) half-turn with 10 A/F ring spanner - insert 2.5 hex key into socket and rotate to obtain required null / offset value - hold hexagon key in desired position then tighten lock nut to 2 Nm
Porting details	P, C1, C2, R ports $\emptyset$ 9.0 $\ \ \ \ \ \ \ \ \ \ \ \ \ \ \ \ \ \ \$
Interface seals	Ports P, C1, C2, R, X - ID 10.82 x Ø 1.78 O-Ring









Mounting interface conforms to ISO 10372-04-04-0-92										
	Р	C1	C2	R	Х	F1	F2	F3	F4	G
size	Ø9	Ø9	Ø9	Ø9	Ø3	M8	M8	M8	M8	Ø3 <b></b> ∓5
Х	22.25	11.14	33.35	22.25	33.35	0	44.50	44.50	0	12.35
у	21.39	32.50	32.50	43.61	8.70	0	0	65	65	19.80
Surface flat within 0.01 / 100 · finish better than 0.8 µm										

